Smal ousiness n reand Cost of coinc ousiness rep September 2022





Overview

- + The total average cost of doing business for all Small (20-49 employees) Micro (<10 employees) firms is €138,814 per month. The average for Micro businesses is €66,426 and €193,535 for Small.
- + The average labour costs amount to 82% of overall monthly business costs. Banking and other costs (5.6%) is second highest, followed by transport / insurance (5.1%), all property costs (4.9%), and all utility costs (2.4%).
- + Half (52%) of all businesses with fewer than 50 employees are currently managing debt. Bank loans (63%), other financing loans (28%), and tax debt (22%) are the three biggest forms of debt for businesses.
 + The average debt for Micro and Small businesses is €80,903, lowest for Micro firms at €56,774 and
- + The average debt for Micro and Small business highest for Small businesses at €107,149.
- + Rising business costs is the top challenge facing small firms.
- For Small firms with rental or lease costs, more than half (55%) have had a rent increase or have been approached by their landlord about a need to increase rent.
- Small enterprises are under pressure to increase employee wages (56%), provide additional employee benefits (26%), and more remote working supports (18%).





Average cost categories for businesses

The total average cost of doing business for all Small / Micro firms is €138,814 per month. The average for Micro businesses is €66,426 and €193,535 for Small.

Labour*Transport & insurance*Banking & other*All property costs*All utility costs*TOTAL*

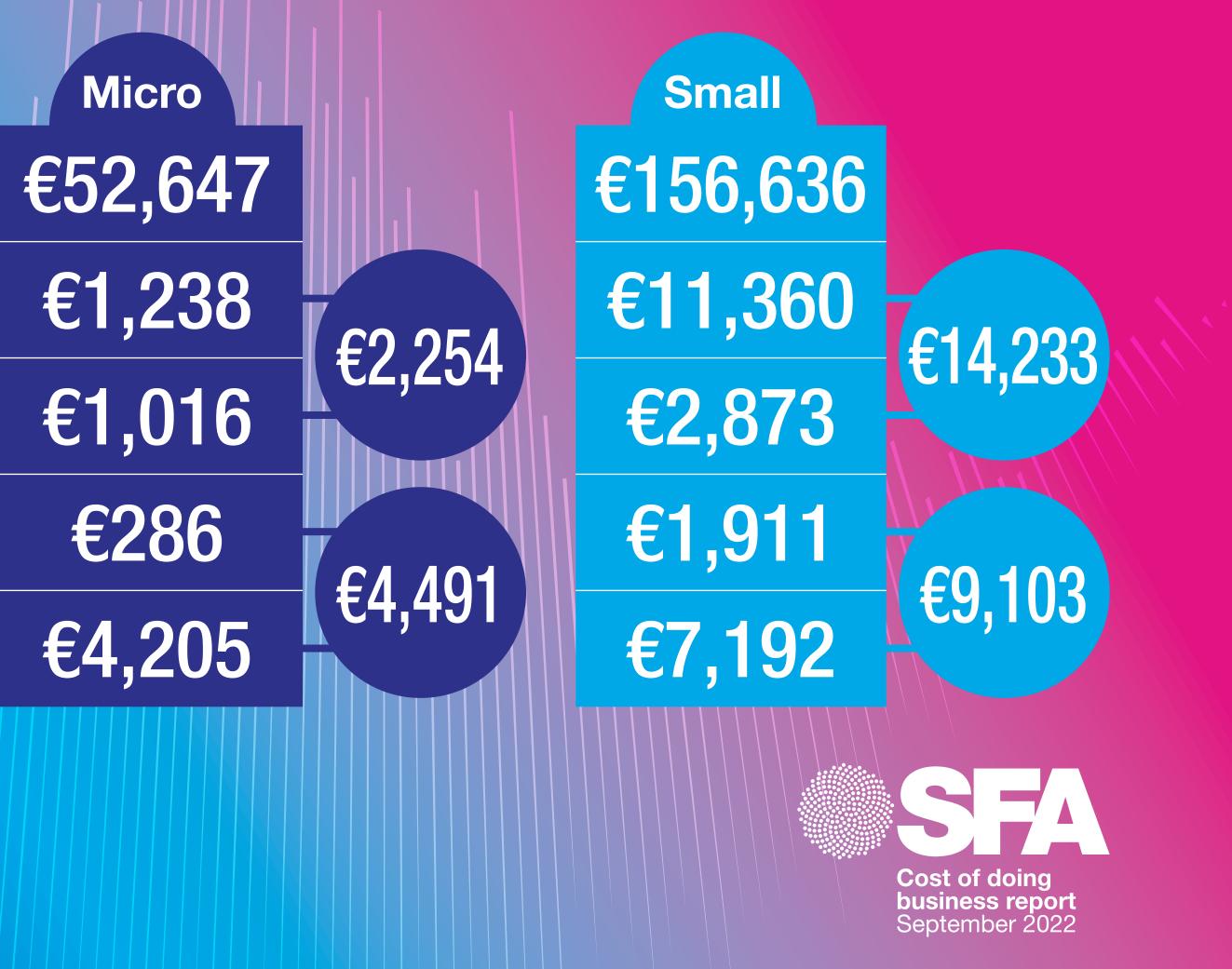
AII	Micro	Small
£113,926	€52,647	€156,636
€7,148	€2,254	€14,233
€7,732	€4,491	€9,103
€6,739	€4,687	€9,670
€3,269	€2,347	€3,893
e 138,814	€66,426	€193,535



Average monthly costs for businesses (I)

The average labour costs for Micro and Small businesses is €113,926 per month, lowest at €52,647 for Micro businesses with 1-9 employees and €156,636 for Small businesses.

	All	
Labour	€113,926	
Transport	€5,163	€7,148
Insurance	€1,985	£7,140
Banking	€1,369	C7 700
Other	€6,363	€1,132

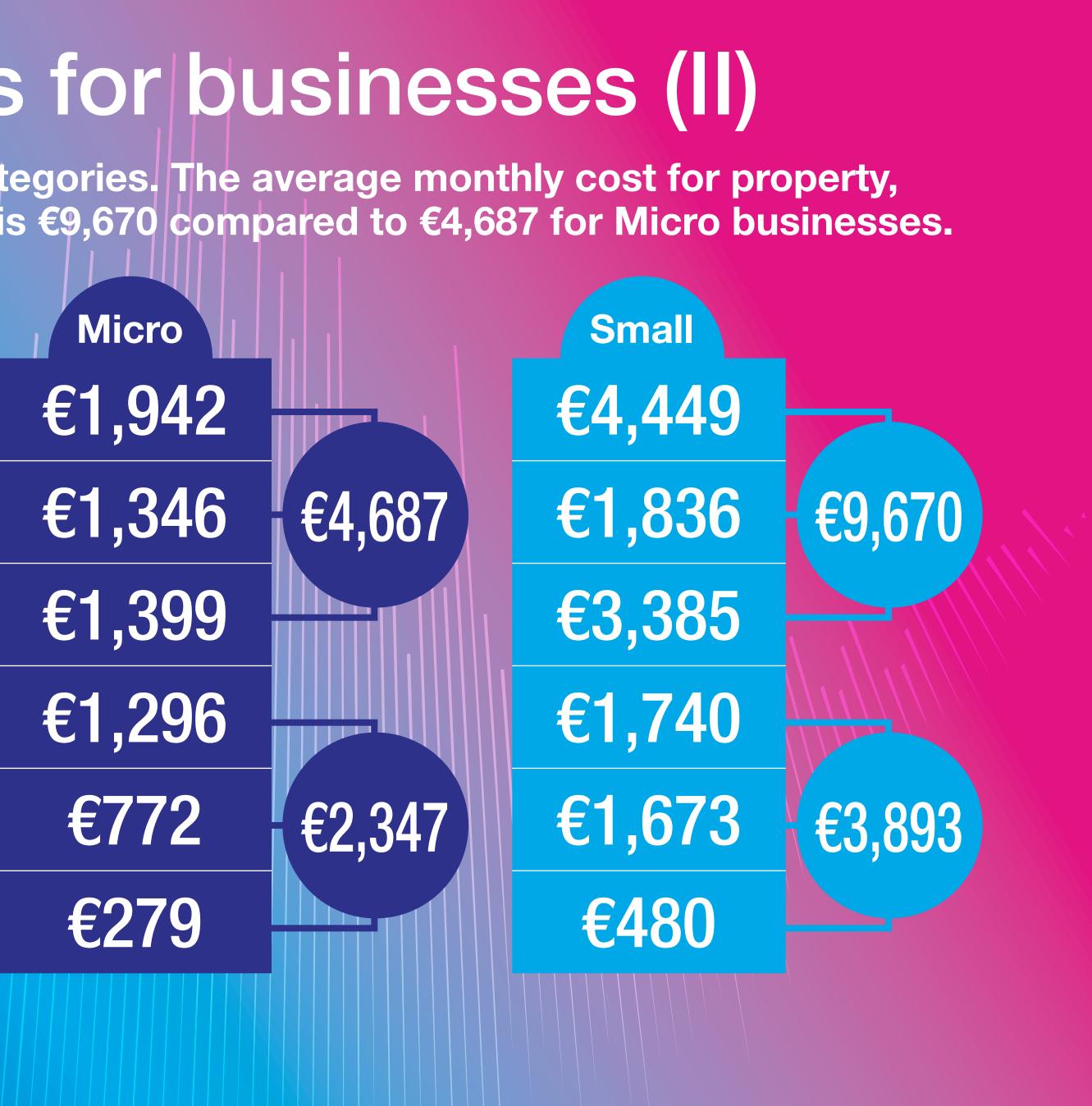




Average monthly costs for businesses (II)

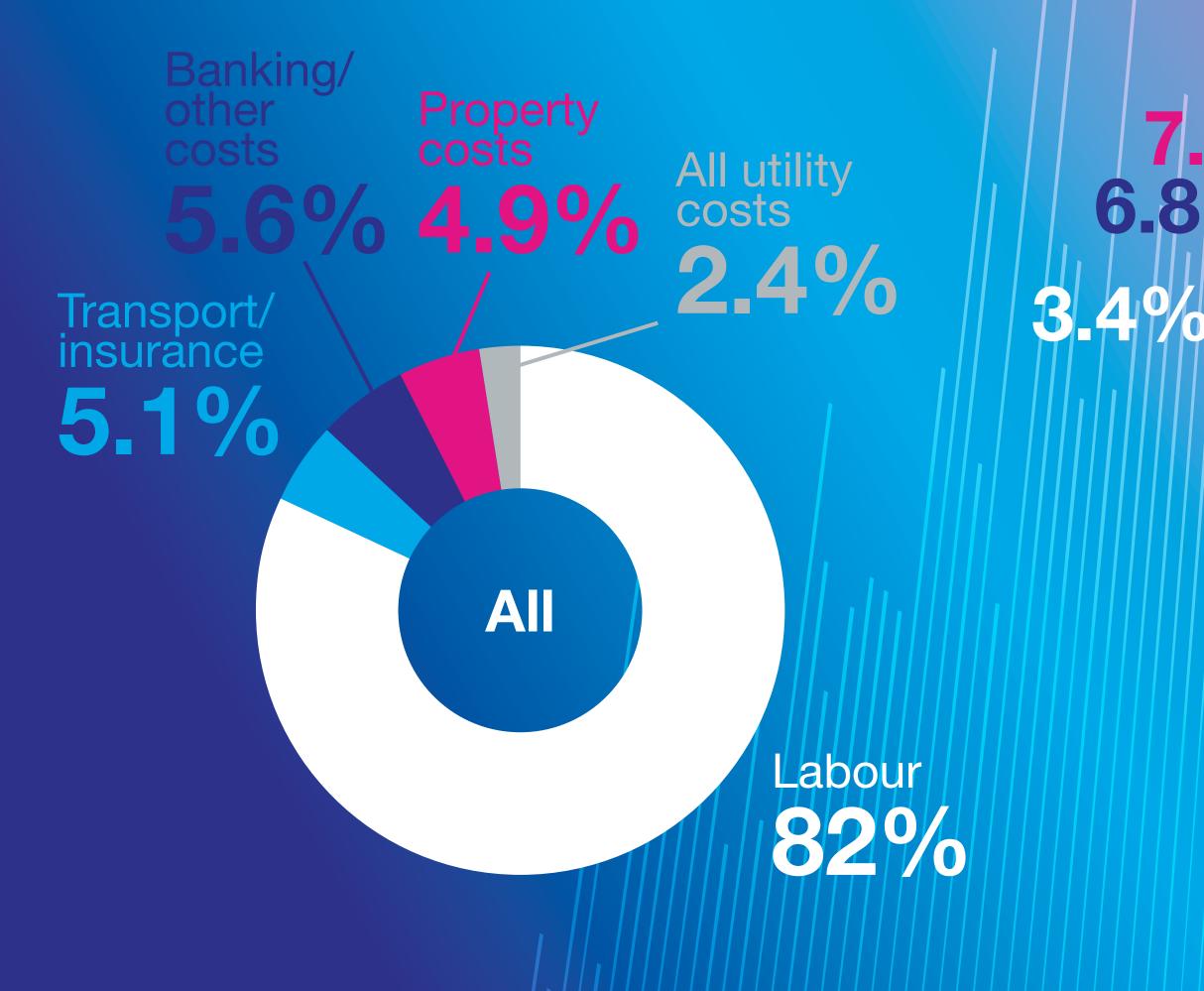
Small businesses see higher costs across all categories. The average monthly cost for property, rates (etc.), and general maintenance / security is €9,670 compared to €4,687 for Micro businesses.

	All	
Rental/lease	€3,343	
Local gov.	€1,615	€6,739
General	€1,781	
Energy	€1,535	
Technology	€1,360	€3,269
Broadband	€374	



Total cost of doing business and category splits

Labour costs amount to 82% of overall monthly business costs. Banking and other costs (5.6%) is second highest, followed by transport / insurance (5.1%), all property costs (4.9%), and all utility costs (2.4%).



Labour **79.2%**

Labour
Transport/insurance
Banking/other costs
All property costs
All utility costs

 3.5°

Micro

Labour **81%**



4.9% 2% 4.7%

Small



Costs essential to business

The most essential costs to doing business for Small firms in Ireland were identified as labour costs, insurance costs and energy costs.



Labour Costs



Insurance Costs

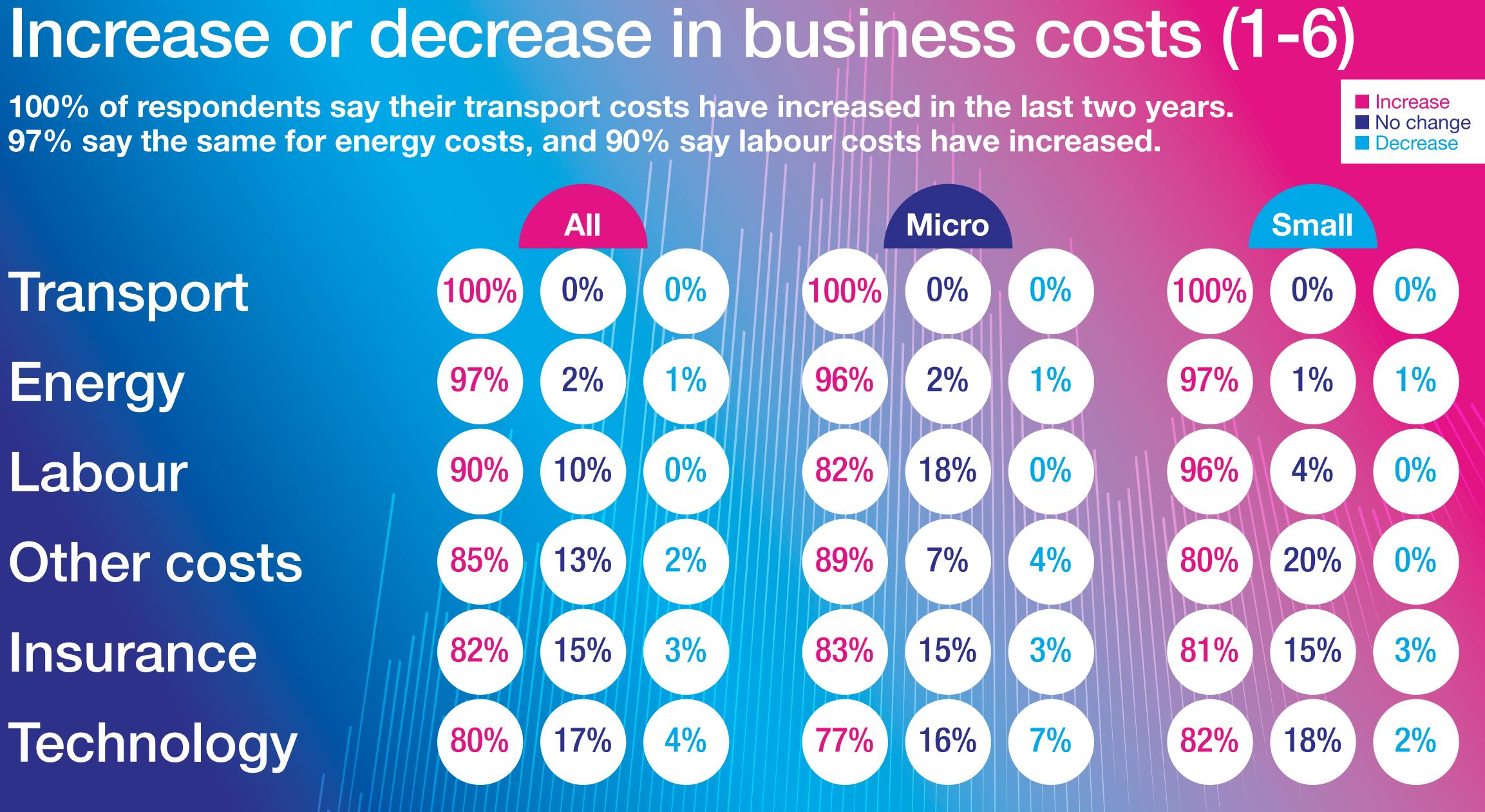








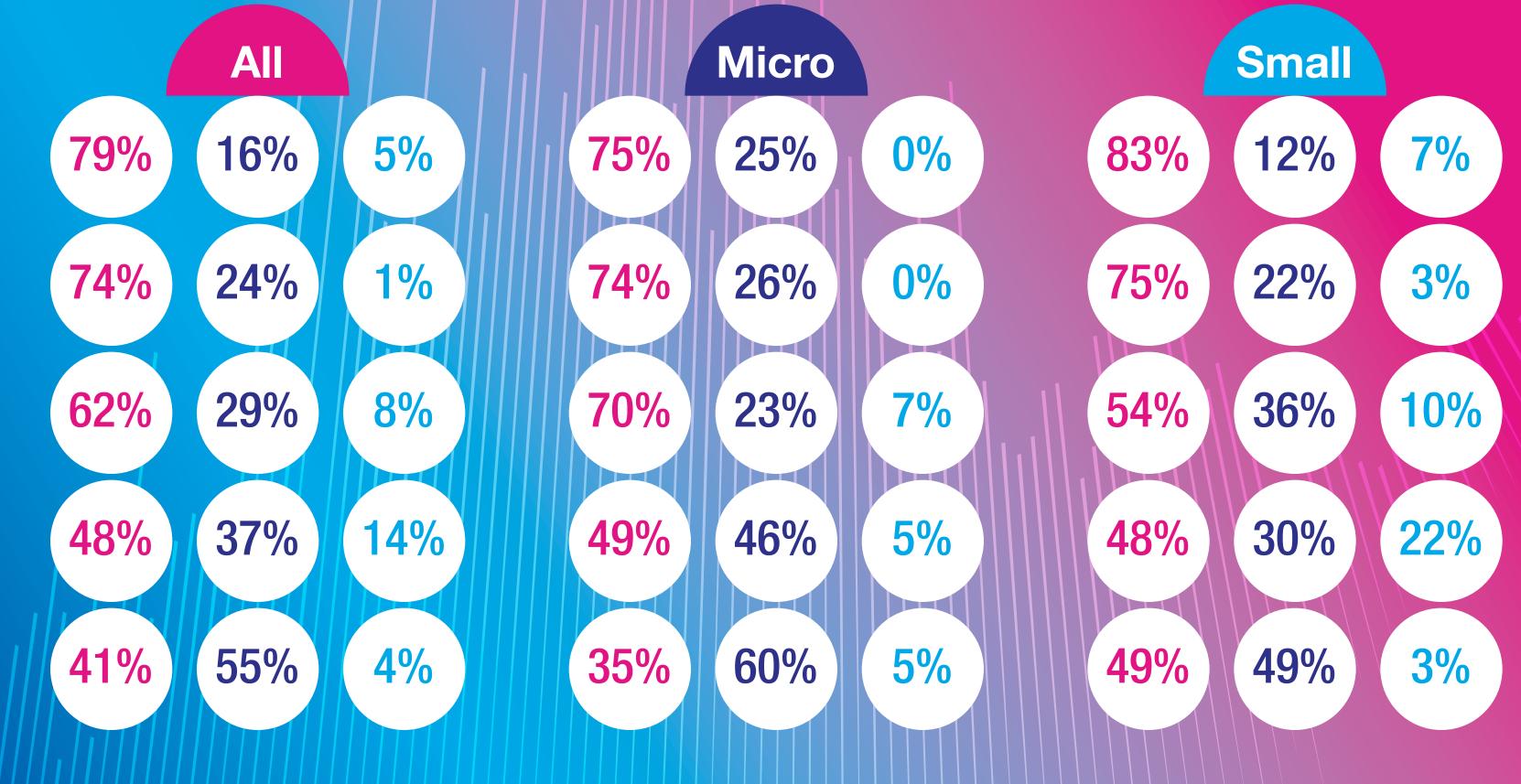
Transport Energy Labour **Other costs** Insurance Technology



Increase or decrease in business costs (7-11)

79% say General maintenance and security costs have increased. 74% say the same for banking costs.

Maintenance Banking Telecoms Local gov.

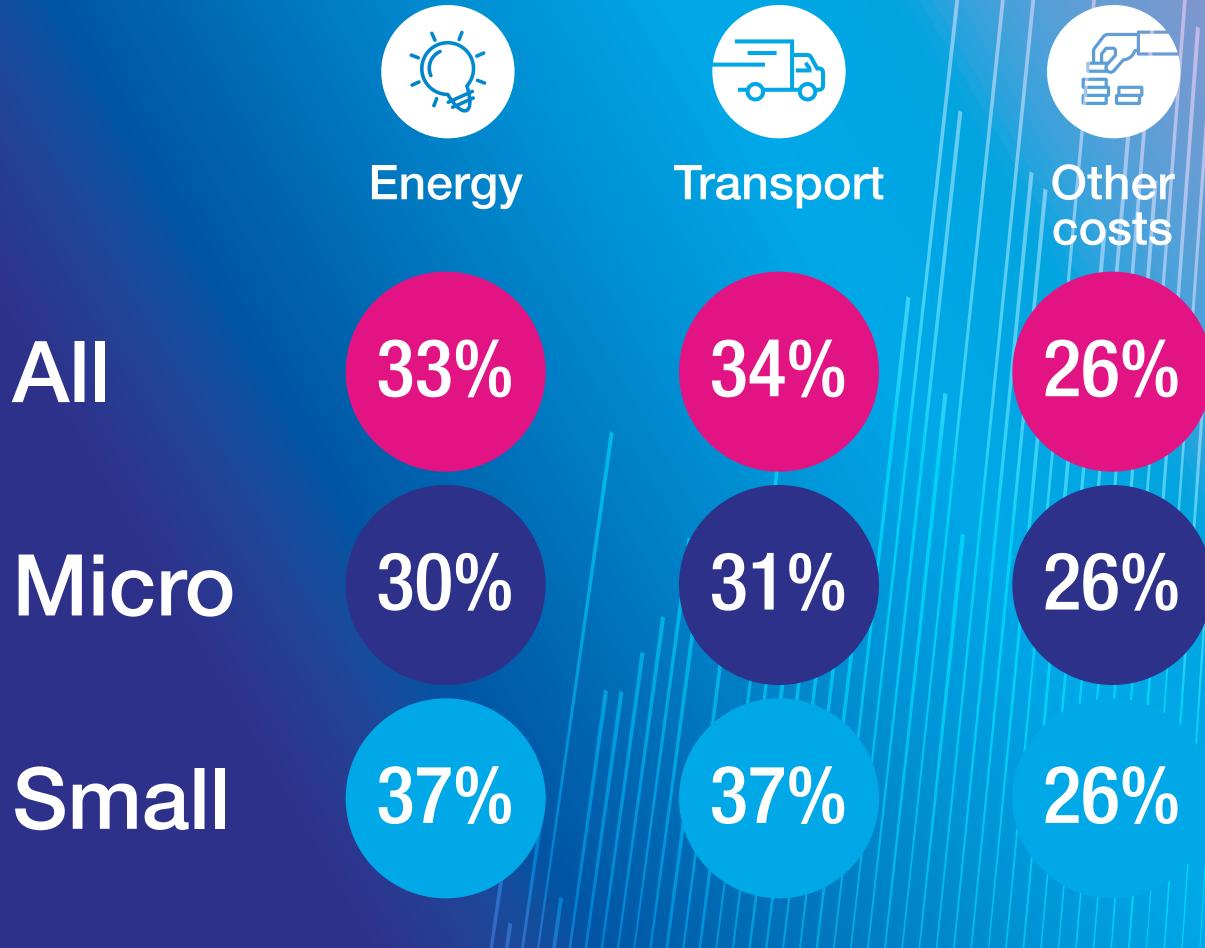


Increase
No change
Decrease

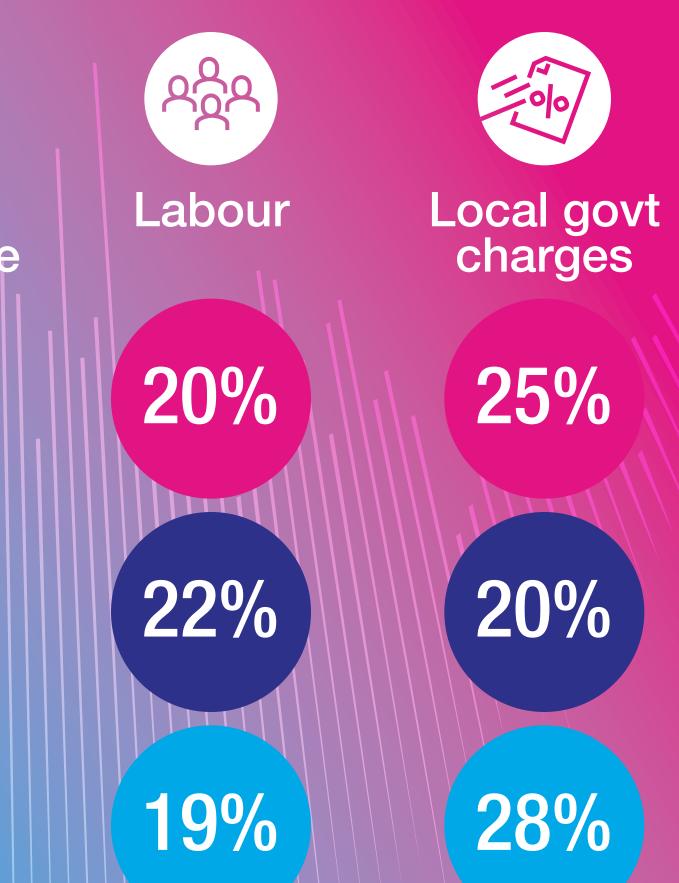


Average size of increase in costs (I)

Energy costs (up 33%) and transport costs (up 34%) have seen the biggest increases in the last two years. Premises and related maintenance costs are up 27% and pressure is increasing on labour costs up 20% in the last two years.



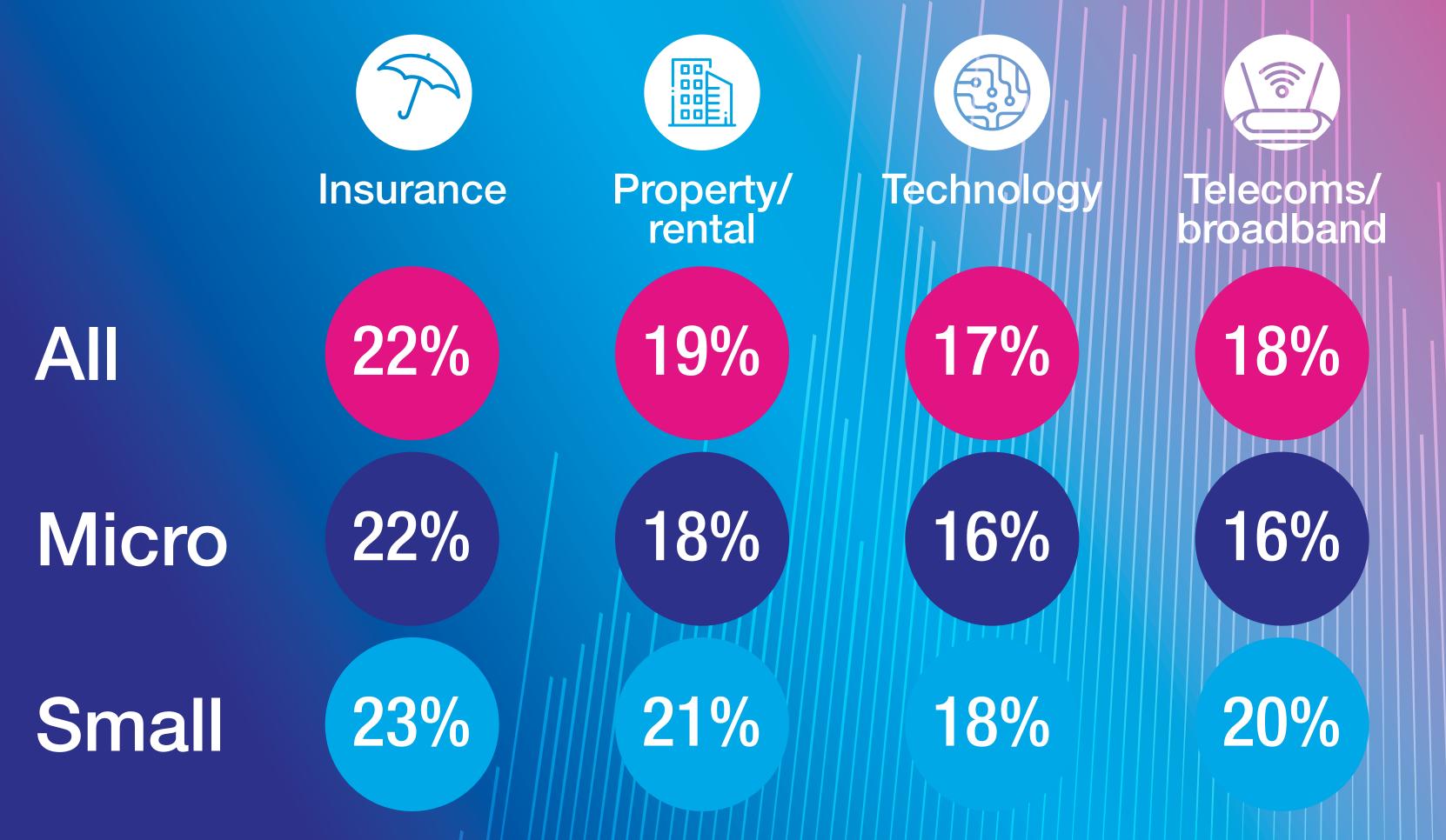
533 General maintenance 27% 33% 25%





Average size of increase in costs (II)

Insurance costs, on average, rose by 22% for those who saw an increase. Property and rental costs saw a 19% increase in the last two years.





Banking

15% 15%

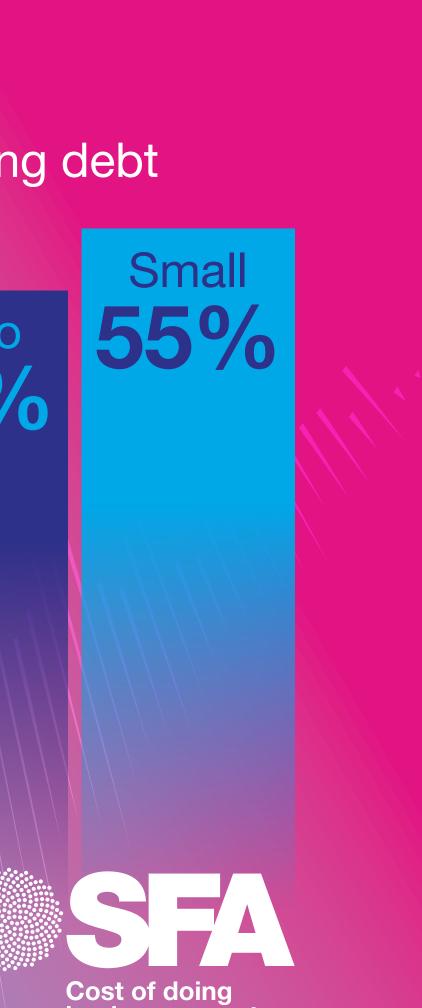




Managing debt

Half (52%) of all businesses with fewer than 50 employees are currently managing debt. Bank loans (63%), other financing loans (28%), and tax debt (22%) are the three biggest forms of debt for businesses.

	AII	Micro	Small	Currently managing debt
Bank loans	63%	63%	63%	All 500/
Other financing	28%	19%	39%	52% 50% 55% 55%
Tax debt	22%	21%	24%	
Rent arrears	8%	6%	10%	
Other	8%	13%	3%	



Amount of debt currently managing The average debt for Micro and Small businesses is €80,903, lowest for Micro firm			
at €56,774 and highest for Small businesses at €107,149.			
	All	Micro	Small
€30,000 or less	29%	41%	14%
€30,001-€90,000	30%	23%	36%
€90,000+	25%	15%	38%
Don't know	5%	6%	3%
Prefer not to say	11%	13%	9%
AVERAGE	€80,903	€56,774	€107,149

ns



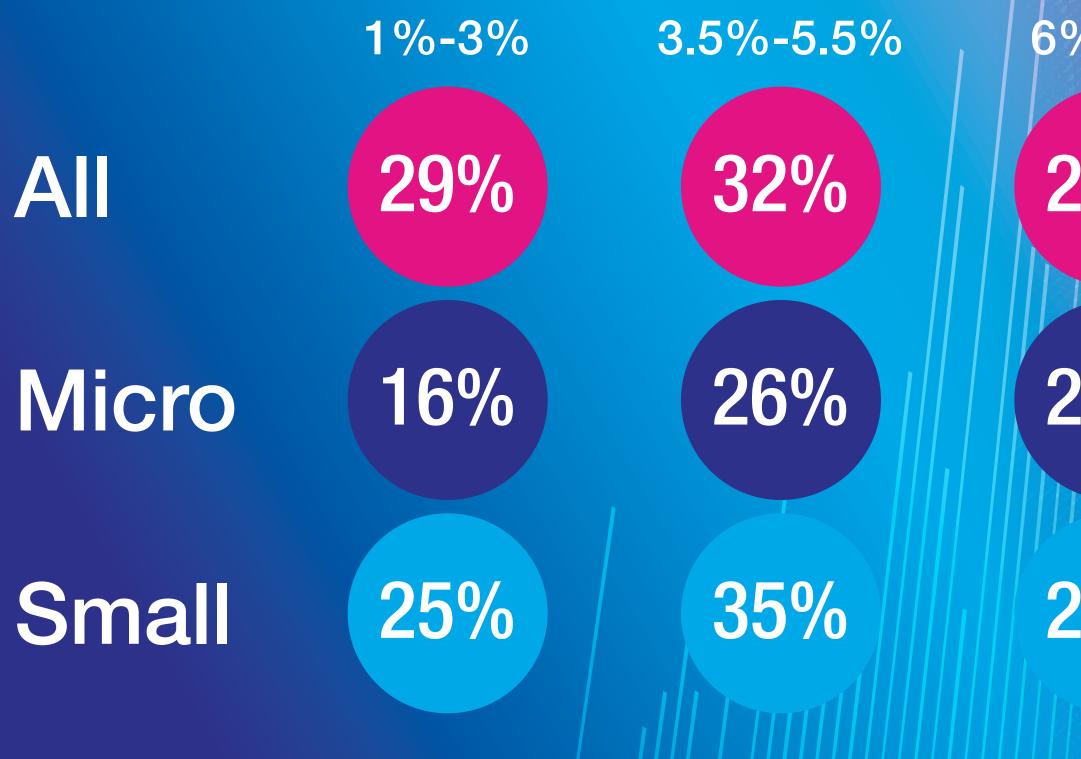
TTTPT IIII

alland in the



Average interest rate for business loans

The average interest rate for businesses loans in the last 12 months is 5%.



6%-7%

25%

25%

22%

7.5%+

16%

30%

6%

4:00

AVERAGE

5%

5.7%

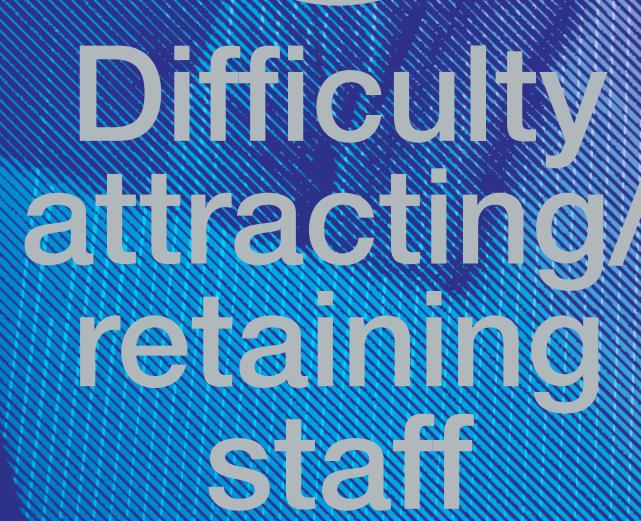
all and the second

4.5%



Biggest challenges being faced by small businesses

Rising business COSts





Economic uncertainty





Challenges being faced by businesses (I)

Rising business costs is top overall (67%), highest for Small firms (75%). However, while difficulty attracting or retaining skilled staff (58%) is the 2nd top challenge for Small businesses, economic uncertainty (47%) is the 2nd top challenge for Micro businesses.

Rising business costs Economic uncertainty Difficulty attracting/ retaining staff Effects of COVID-19 Competition

AII	Micro	Small
67%	60%	75%
47%	47%	48%
42%	28%	58%
24%	22%	27%
19%	18%	21%





Challenges being faced by businesses (II)

Rising business costs is top overall (67%), highest for Small firms (75%). However, while difficulty attracting or retaining skilled staff (58%) is the 2nd top challenge for Small businesses, economic uncertainty (47%) is the 2nd top challenge for Micro businesses.

Financial security Technological infrastructure Remote work capabilities Access to finance Other

AII	Micro	Small
17%	17%	18%
9%	9%	9%
8%	5%	11%
8%	10%	5%
6%	8%	3%



Labour market pressures

Increased employee wages (56%), other additional employee benefits (26%), and more remote workings supports (18%) are the top pressures from employees.

Increased employee wages

Other additional employee benefits

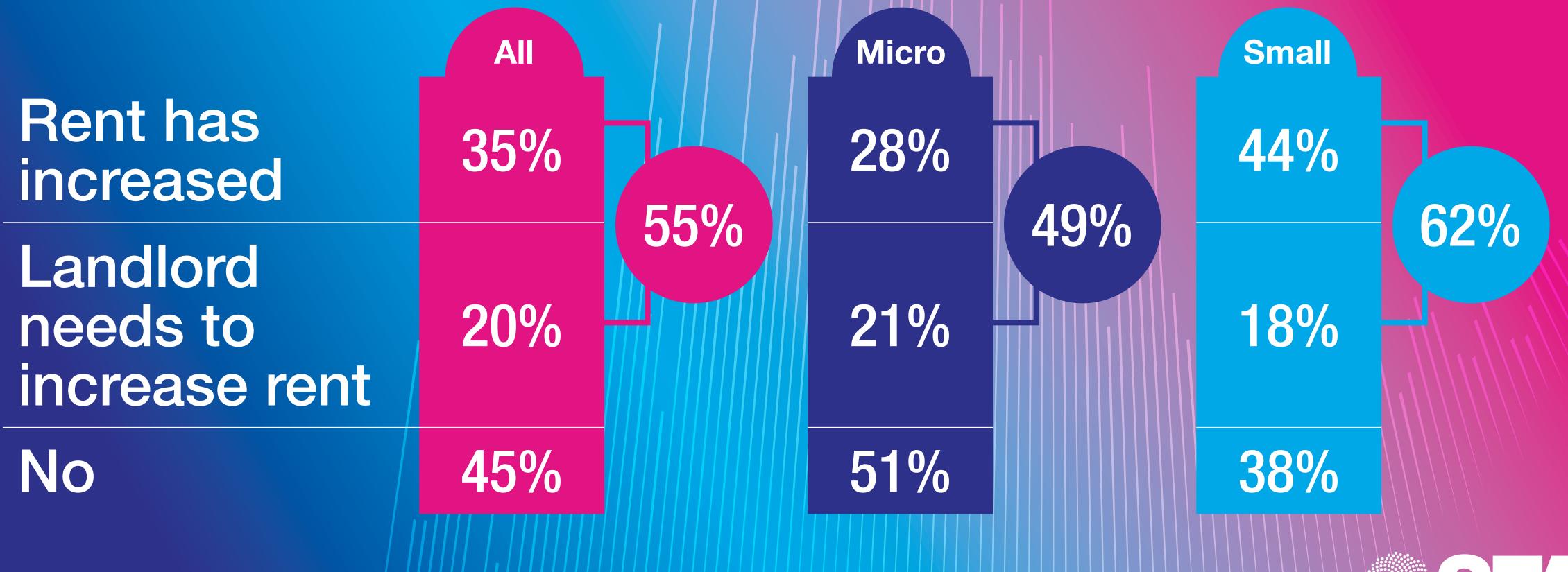
More remote work supports

AII	Micro	Small
56%	42%	74%
26%	8%	26%
18%	10%	27%



Increase in rent?

For businesses with rental or lease costs, more than half (55%) have had a rent increase or have been approached by their landlord about a need to increase rent.





About this survey

iReach Insights conducted this research on behalf of the Small Firms Association (SFA), examining the cost of doing business in Ireland in 2022. The research was conducted in June 2022 and contains responses from 250 Micro to Small businesses in the following industries retail/hospitality 23%, Food/drink 8%, Services 31%, Manufacturing 7%, ICT 4%, Other 27%. The research report provides insights into the range and extent of costs associated with doing business in Ireland. The report also provides insights on challenges faced by Small firms/ businesses in Ireland in 2022. As per the CSO definition Micro businesses have less than 10 employees, Small businesses have between 10 and 49 employees.

For more information, contact Oisin Byrne, Managing Director Phone: 01 214 3741 Email: oisin.byrne@ireachhq.com















- **Contact us** www.sfa.ie
- Join the conversation
- @SFA_Irl O www.instagram.com/sfa_irl
- in www.linkedin.com/company/small-firms-association